Welcome to Cupernham Junior School



Just a small skip, hop or step from Year 2 to Year 3



What is our core vision for our children?





Our School motto is:


Dream Believe Achieve

Dream



The journey towards excellence begins with the desire to aim high, the creativity to explore new horizons and the courage to dream.

Believe



Security, Self worth and a commitment to work together are the engines which drive us forward towards high achievement.

We celebrate self-belief as well as belief in one another.

We value each other for who we are as well as for what we achieve.

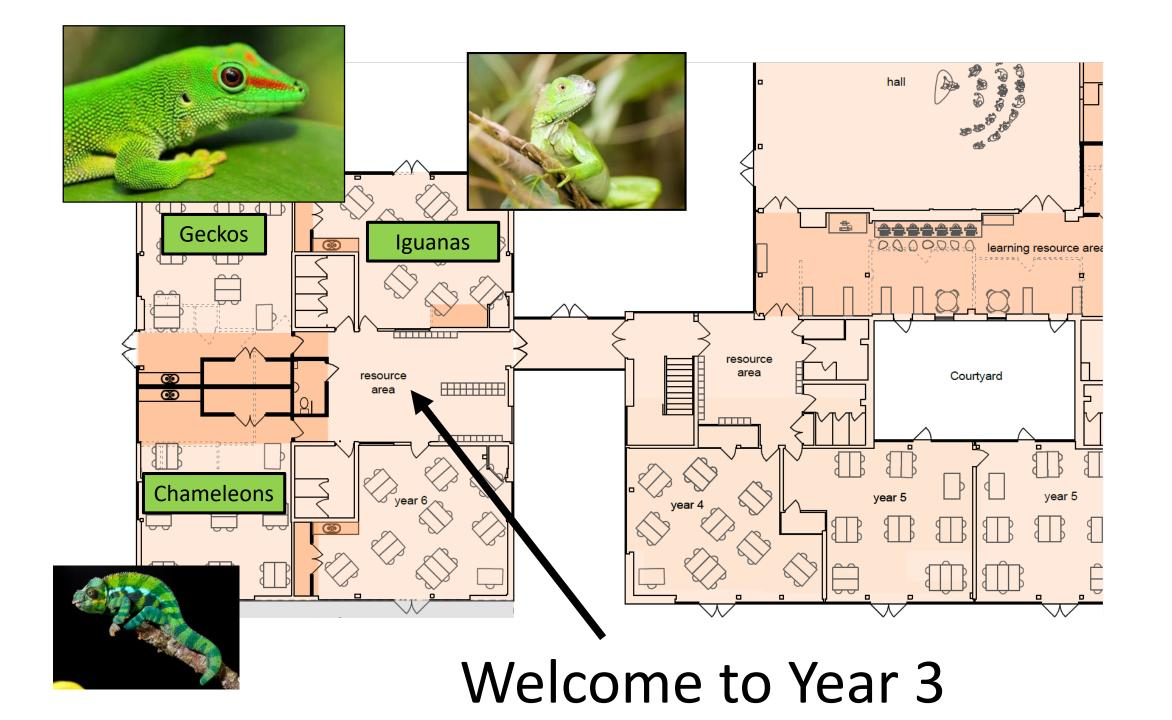
In all that we do, we seek to nurture talent, success and aspiration.

Achieve


Achievement is the goal of all that we do:

Academic achievement Sporting achievement Creative achievement

Achieving independently
Achieving collaboratively
Achieving as a community



We open the doors at 8:40 a.m.









We have 3 classes:

Geckos, Iguanas and Chameleons.

What does a day in Year 3 look like?

08:40 Morning Task

09:00 Lesson 1

10:00 Lesson2

10:50 Break

11:05 Lesson 3


12:15 Lunch

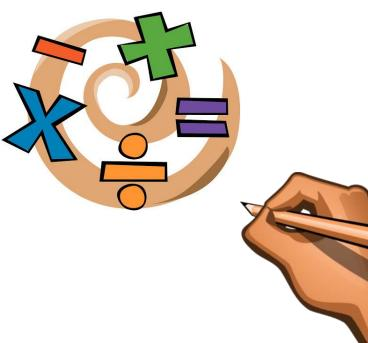
13:15 Lesson 4

14:15 Lesson 5

15:20 Home Time






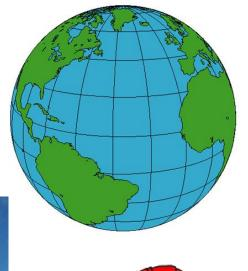


Topics in Year 3

- The Wonders of Me!
- Roaming around Romsey
- Across the Atlantic
- Yabbadabbadoo!
- Garden Gang
- Roman Remains









Homework

Year 3 Half Term Homework (Summer 1) Garden Gans



- Photographs of learning are welcomed and can be displayed inside their homework book.
- Please colour in the project boxes once you have achieved them.
- Alongside this, children are expected to read regularly and learn their weekly spellings and times tables. Children should aim to ouiz their reading book every fortnig

MEWORK DUE DATE: Friday 2020

	2 POINTS	4 POINTS	6 POINTS	8 POINTS	10 POINTS
Lenjoy reading,	Create a garden themed	Write a food diary for one week of	Write same descriptive	Design a persuasive poster to	Create a fact file about a chosen tree or
writing and	wordsearch to include	all the fruit and vegetables (fresh,	sentences about minibeasts.	encourage children to eat more	flower that grows in your garden or an
speaking.	items found in the garden	tinned and frozen) that you have	Use ambitious vocabulary	fruit and vegetables.	area near you.
YOU MUST	e.g. tulip, shed, birdbath.	eaten. Which did you particularly	e.g. The butterfly's		You could include pictures and photos
COMPLETE AT		enjoy and why?	iridescent wings shimmered		as well as information about how it
LEAST ONE			in the dappled sunlight.		disperses its seeds and other
ACTIVITY FROM					interesting facts.
THIS ROW					
I enjoy being	Make a white flower	Create a poster of a flowering plant	Pick any flower in nature and you	Design your ideal garden on	Conduct your own scientific
mathematical	change colour. Fill a cup	and clearly label the flower, leaves,	will find Fibonacci numbers.	paper with a variety of different	experiment to show either - if a plant
and scientific.	with water to half-way. Add	stem and roots. Write down the	What are these numbers and	rectangular sections e.g. planting	needs light, or if a plant needs soil. You
YOU MUST	3 drops of food colouring.	functions of each of these parts.	how do they relate to flowers?	areas, relaxing areas, play areas.	will need to have one plant with light
COMPLETE AT	Cut the end of the flower		Write down what you have found	Write down the perimeter and	or soil and one without. Record your
LEAST ONE	stem and place it in the		out.	area of each section.	findings including photos.
ACTIVITY FROM	cup. Take photos. What				
THIS ROW	does this prove?				
I enjoy being	Look at the plants and	Create a collage portrait, using	Design and create a pressed	Make a paper flower display.	Draw a new minibeast that has come
creative,	flowers growing in your	paper or card, in the style of	flower card, bookmark or picture.	https://www.firstpalette.com/cra	to live in your garden. Annotate your
painting,	garden. Draw or paint a	Giuseppe Arcimboldo.	Bring it in or take a photo.	ft/folding-paper-flowers-	picture with a variety of facts. What
drawing and	picture of individual plants			Spetal.html	does it eat? Is it brightly coloured or
visualising.	and flowers or of your			Bring it in or take photos.	camouflaged? How does it move?
	whole garden scene.				Does it live with other members of the
					same species? Where does it live?
					How does it attack / defend itself?
I enjoy being	Play in the garden and	Create your own perfume from	Help an adult to look after your	Create your own healthy recipe	Plant and grow your own sunflower [or
active and	enjoy being outside! Bring	leaves or flowers (ask an adult	garden e.g. weeding, planting	using vegetables or fruit e.g.	similar), and each week record how
doing hands-on	in a photo of you having	before using these). Put them in a	and enjoy the fresh air. Take a	soup. Make it with a family	much it has grown (using photos and
activities.	fun!	plastic pot, add water and crush.	photol	member and enjoy. Take photos.	measurements).
		Name your new scent and create a			I
		perfume label.			
I enjoy finding	Research what soil is made	Set yourself a goal to eat 3	Explore your garden and identify	Research and create a	Research Hillier's Gardens online. In a
out about the	of and record your findings.	different vegetables or fruit that	5 plants/flowers that are growing	presentation explaining what a	presentation, poster or letter,
world around		you have never tried (this could be	there. Can you find their Latin	plant needs to grow well. Include	recommend two of the best areas a
me.		fresh, tinned or frozen). What did	name too?	pictures and diagrams.	keen gardener should visit in each
		you think of them?	I		season. Explain your choices.

- ❖ Weekly <u>spellings</u> with a new rule learnt and spellings set.

 These are practised in home learning journals, and tested the following week.
- Reading. We use Accelerated Reader which enables each child to sit a quiz after they have read a book. (Please note these colours do not link to colours from the Infant School.) All children are expected to pass at least 1 quiz per week (80%+ is a pass).
- ❖ Weekly <u>Maths homework</u>. Set on a Monday for completion and return by the following Monday.
- Topic homework (including Science, P.S.H.E., English) is set at the beginning of each new topic (half term). Each week, children can bring in their latest work and share it with the class. Each piece has a points allocation and a minimum of 30 points to be achieved before the set date, each half term.



Everyone has a locker for:

- P.E. bag
- Coat
- Backpack







We have Laptops and IPads for our computing lessons.



We have a different reading scheme to the Infants; we use Accelerated Reader. For every book you read, you can sit a fun quiz on the computer.



A large library with a large range of fiction and non-fiction books.

Play and Lunch Times



You can purchase snacks at break time at the hatches.
This is where you collect your hot lunch too.





2 play trails



Large field and playground for playtime, with the support of Year 6 play captains.



There are 3 cooked on-site lunch options each day: meat, vegetarian and streets.

(In the late summer term, there is a lunch bag option.)





Whether your child has a hot school dinner or a packed lunch from home, all are eaten in the hall.

All children take their water bottle with them to the hall.

Uniform





Boys Wear

White/pale blue shirt Grey trouser/shorts Plain socks Black/royal striped tie Royal blue jumper Sensible shoes (<u>not trainers</u>)

Girls Wear

White/pale blue blouse
Grey skirt or trousers
Tights or socks
Black/royal striped tie
Royal blue cardigan/jumper
Sensible shoes (not trainers)
Pale blue/white checked or striped dress (Summer)

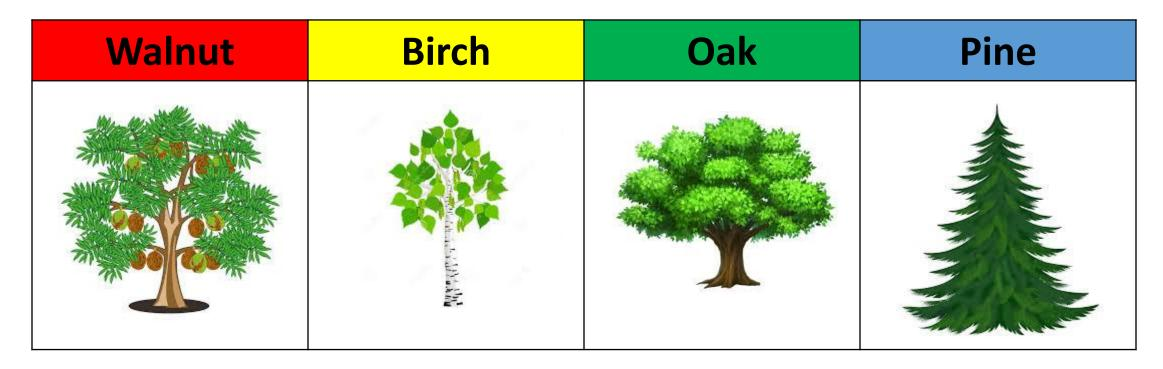
P.E. Wear

White T-shirt Black shorts Dark tracksuits are optional for outdoor use only

PLEASE MARK ALL CLOTHING WITH YOUR CHILD'S NAME School Uniform can be purchased from www.skoolkit.co.uk



Houses



All children are awarded house points each week for good behaviour choices, manners, excellent work, effort, kindness...

These are collected weekly by the House Captains. Each half term, the winning house enjoy a non-school uniform day.

Sports Day and the Swim Gala are competed in houses each year.

Special Educational Needs (SEN)



- Mrs Francis is our Special Educational Needs Coordinator.
- There is a high level of transition between the schools so that information about children's needs is passed on.
- High quality assessment supports our decisions and interventions around Special needs
- Provision ranging from high quality interventions, IEPs, 1:1 and small groups when necessary.
- Stimulating resources support the learning fro those with additional needs.
- Communication is key! Please contact us if you have any concerns about your child's needs.

Medication



- Self administered asthma pumps are kept in trays.
- All other medicines need to be labelled and handed in to the office staff.
- Other arrangements are made for children with serious medical conditions.
- Please let us know of health concerns as soon as you can.
- If your child is absent due to illness, please phone the office in the morning to let the school know and ring every three days if the illness continues.

Ins and Outs



- School Dinners
- Money
- Medicines
- Spare Letters
- Reply Slips
- Text and Email
- Holiday Requests

All letters from the office are emailed to parents. All money can be paid online.



CUPERNHAM JUNIOR SCHOOL

Home - School Agreement

Child's Name

Parents will:

- ✓ ensure that the child attends school regularly, on time and ready to learn;
- ✓ ensure that their child is appropriately dressed and equipped;
- ✓ contact the school in the event of absence;
- ✓ encourage the child to keep the school's behaviour code
- ✓ encourage the child to do his/her best at all times and in all things;
- ✓ play an active role in supporting the education of the child;
- ✓ support the school's homework policy
- √ use best endeavours to ensure their child does not access age-inappropriate online resources (including social media).

Signed Parer	nt(s)
Date	

School will:

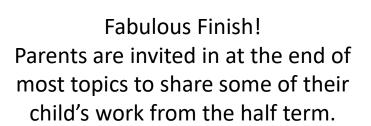
- ✓ provide a safe, supportive environment where children are valued;
- ✓ have high expectations, encouraging children to do their best at all times;
- ✓ expect children to follow the school rules;
- ✓ plan, teach and assess an appropriately balanced and differentiated curriculum;
- ✓ provide parents with details of the homework policy and guidelines;
- ✓ encourage children to be proud of their achievements;
- ✓ inform parents of their child's progress at regular intervals.

Signed	(School)	
Date		

Cupernham Events

Children perform a summer music evening with the instruments they have been learning to play.







The 4 houses compete each year in the Swim Gala.



- Charity Fundraisers (including C.I.N, RND and the School Council vote for a School Charity each year)
- Production
- Summer Music Evening
- Friday Carousel
- School Fete
- Summer Swimming
- Discos
- Special Weeks
- Residential trips
- After school clubs
- Sports festivals

P.T.A

Our P.T.A. are superb and support all the events for your children.
All parents are welcome and encouraged to join the friendly, well-organised team.

Current Clubs at Cupernham



Breakfast and After School Club



Football Club



Netball Club



Basketball Club



Karate



Starcast



Gym Club





We know that you may have many questions about the next steps for your child at Cupernham Junior School.

We will keep all parents and children updated and look forward to welcoming our Year 3s in 2020-21.